### BATTERY DATA SHEET






# **DRY**BATTERY

#### **DRY | CONVENTIONAL**

## REF B60-N24L-A





#### **TECHNOLOGY**

- Lead acid dry charged construction (absorbed acid)
- · No acid in cells, must be filled with acid before use
- 6 & 12V batteries

#### **FEATURES**

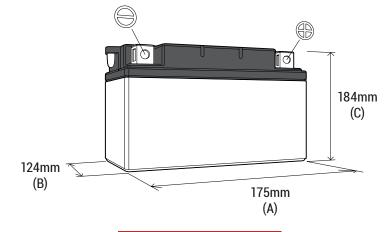
- Upright installation only
- · Has to be checked periodically and refilled with water if necessary
- · Internal gas emission through venting hole
- · Handle with care to prevent acid spillage
- Regular life duration
- · Does not need to be recharged while stocked

#### **DIMENSIONS**

Length (A) : Width (B) : Container height : Total height (C) :

124±2mm 175±2mm 175±2mm

184±2mm



#### UPGRADE FOR

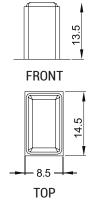
#### WEIGHT

Battery (with acid): Approx 7.84kg

#### MOUNTING ANGLE



#### TERMINALS





SIDE